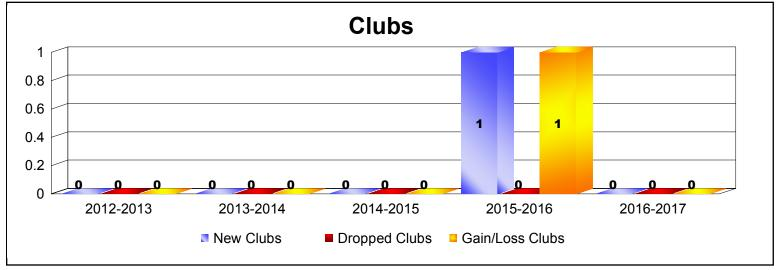
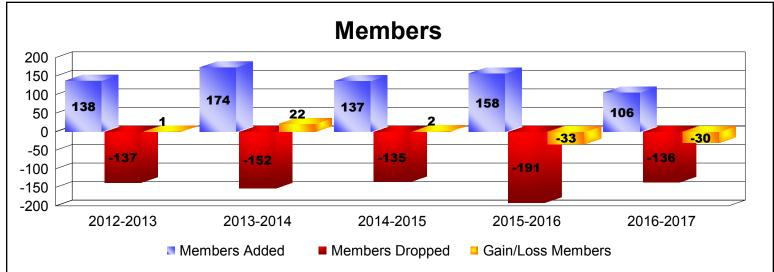
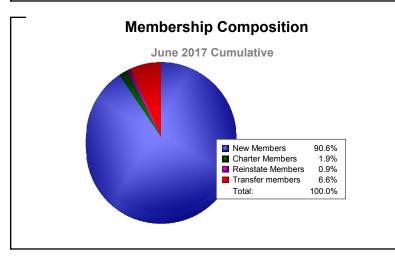
District 107 N

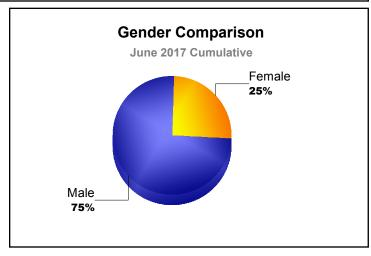
As of June 2017 Cumulative

Year	New Clubs	Dropped Clubs	Gain/ Loss Clubs	New Members	Charter Members	Reinstate Members	Transfer Members	Total Member Added	Total Members Dropped	Gain/ Loss Members
2012-2013	0	0	0	127	0	3	8	138	-137	1
2013-2014	0	0	0	153	0	4	17	174	-152	22
2014-2015	0	0	0	130	0	2	5	137	-135	2
2015-2016	1	0	1	126	24	3	5	158	-191	-33
2016-2017	0	0	0	96	2	1	7	106	-136	-30
Average	0	0	0	126	5	3	8	143	-150	-8









MBR0065 Page 1 of 1 7/21/2017 12:49:31PM